

# Ebb Series



## Ebb Series

The Ebb lights originally debuted as fully assembled lamps, crafted from plastic and wood components. In 2015, they were redesigned into kitsets to minimize the environmental impact of shipping. Today, the Ebb collection—featuring the Swell, Bounce, Roll, and Drop models—is made from sustainable birch plywood. The patterns of the Ebb lights draw inspiration from the natural flow and lines of water.



### **Features**

#### **Shipped Kitset**

Seed System kitset lightshades are on average 1/30th of the volume of the assembled light. This aims to help minimize the effects of shipping and to reduce the design's environmental footprint.

#### Warranty

This light is warranted for three years from date of purchase for failure of parts.

#### **Care Instructions**

All lights are intended for use in dry interior conditions only and can be cleaned with a soft cloth dampened slighty in warm water when the light is switched off. Do not use detergents.

#### **EPD Certified**

An EPD is a standardised and verified way of quantifying the environmental impacts of a product, based on a consistent set of rules that have been developed through a stakeholder consultation process.



THE INTERNATIONAL EPD® SYSTEM

Compliance




CE



AS/NZS

(Declarations of conformity available on request).





## **Technical Data**

Swell Roll

580mm (23")

280mm (11")



<u>Primary Material</u> Birch plywood

<u>Dimensions</u> 580mm (23") x 250mm (10")

<u>Fixture Weight</u> 0.5kg (1lb) <u>Lamp Required</u> E27/26

Package Dimensions 812mm (32") x 242mm (9") x 45mm (2")

Package Weight 4.5kg (10lb)

Cord Supplied 2m

<u>Primary Material</u> Birch plywood

<u>Dimensions</u> 750mm (30") x 280mm (11")

<u>Fixture Weight</u> 0.5kg (1lb) <u>Lamp Required</u> E27/26

Package Dimensions 812mm (32") x 242mm (9") x 45mm (2")

Package Weight 4.5kg (10lb)

Cord Supplied 2m

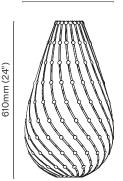
#### Bounce

#### Drop

450mm (18")

450mm (18")

340mm (14")



<u>Primary Material</u> Birch plywood

<u>Dimensions</u> 450mm (18") x 450mm (18")

<u>Fixture Weight</u> 0.5kg (1lb) <u>Lamp Required</u> E27/26

Package Dimensions 812mm (32") x 242mm (9") x 45mm (2")

Package Weight 4.5kg (10lb)
Cord Supplied 2m

<u>Primary Material</u> Birch plywood

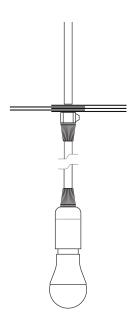
<u>Dimensions</u> 610mm (24") x 340m (14")

<u>Fixture Weight</u> 0.5kg (1lb) Lamp Required E27/26

<u>Package Dimensions</u> 812mm (32") x 242mm (9") x 45mm (2")

Package Weight 4.5kg (10lb)
Cord Supplied 2m

## Electrics



North America: E26, Max 60 Watts 120v AC 60hz

Rest of World: E27, Max 60 Watts 230-240v AC 50hz



## ) david trubridge

<u>davidtrubridge.com</u>
David Trubridge Studio
Hawke's Bay, New Zealand

info@davidtrubridge.com

+6466500204

Certified





